

# **PRODUCT DATASHEET**DULUX T/E PLUS 42 W/840

OSRAM DULUX T/E PLUS | CFLni, 3 tubes, with 4-pin base for ECG operation



#### **AREAS OF APPLICATION**

- Offices, public buildings
- Shops
- Supermarkets and department stores
- Hotels, restaurants
- Industrial lighting

#### **PRODUCT BENEFITS**

- Extremly economical
- Good quality of light
- Excellent luminous flux
- Long service life
- Improved maintenance
- OSRAM System+ Guarantee in combination with OSRAM QUICKTRONIC ECG

#### **PRODUCT FEATURES**

- Average life: 20,000 h (with QUICKTRONIC)
- Color rendering index  $R_a$ :  $\geq 80$
- Dimmable (3...100 %)
- Short and compact pin-base lamp with triple-turn tubes
- Single-ended four-pin plug-in GX24q base with shortened base casing



# **TECHNICAL DATA**

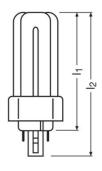
#### Electrical data

Nominal voltage	135 V		
Rated lamp efficacy (HF data 25 °C)	74 lm/W		
Rated wattage	43.00 W		
Nominal wattage	42.00 W		

# Photometrical data

Nominal luminous flux	3200 lm	
Luminous flux at 25 °C	3200 lm	
Rated luminous flux	3200 lm	
Rated color temperature	4000 Κ	
Color rendering index Ra	≥80	
Rated LLMF at 2,000 h	0.90	
Rated LLMF at 4,000 h	0.84	
Rated LLMF at 6,000 h	0.83	
Rated LLMF at 8,000 h	0.81	
Rated LLMF at 12,000 h	0.79	
Rated LLMF at 16,000 h	0.78	
Rated LLMF at 20,000 h	0.77	
Light color (designation)	LUMILUX Cool White	
Color temperature	4000 K	
Luminous flux	3200 lm	
Color rendering index Ra	≥80	

# Dimensions & weight







Diameter	12.0 mm
Overall length	167.0 mm
Length	169.0 mm

Length acc. to IEC standard	155 mm			
Length with base excl. base pins/connection	153.00 mm			
Outer bulb	T12			

# Lifespan

Nominal lamp life time	20000 h
Rated lamp life time	20000 h
Service life	13000 h
Rated lamp survival factor at 2,000 h	0.99
Rated lamp survival factor at 4,000 h	0.99
Rated lamp survival factor at 6,000 h	0.99
Rated lamp survival factor at 8,000 h	0.99
Rated lamp survival factor at 12,000 h	0.95
Rated lamp survival factor at 16,000 h	0.81
Rated lamp survival factor at 20,000 h	0.50
Operation mode LLMF/LSF	HF
Lifespan	20000 h <sup>1)</sup>

 $<sup>^{1)}</sup>$  With preheat ECG

# Additional product data

Base (standard designation)	GX24q-4			
Mercury content	1.7 mg			
Product remark	For ECG operation only			

# Capabilities

Dimmable	Yes
----------	-----

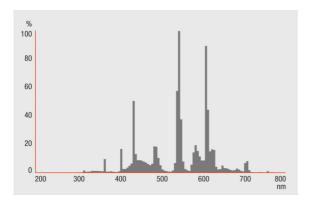
# Certificates & standards

Energy consumption	48 kWh/1000h
Energy efficiency class	A

# Country-specific categorizations

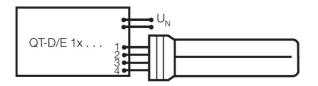
ILCOS	FSMH-42/840-/P/-GX24q-4
-------	-------------------------

# **Light Distribution**



Spectral power distribution

Wiring Diagram



Wiring diagram

#### **EQUIPMENT / ACCESSORIES**

- Suitable for operation on electronic control gear

#### **SAFETY ADVICE**

In case of lamp breakage: www.ledvance.com/brokenlamp

#### **LOGISTICAL DATA**

Product code	Packaging unit (Pieces/Unit)	Dimensions (length x width x height)	Gross weight	Volume
4050300425627	Folding carton box 1	175 mm x 46 mm x 49 mm	91.00 g	0.39 dm <sup>3</sup>
4050300425634	Shipping carton box 10	222 mm x 191 mm x 139 mm	999.00 g	5.89 dm <sup>3</sup>

The mentioned product code describes the smallest quantity unit which can be ordered. One shipping unit can contain one or more single products. When placing an order, for the quantity please enter single or multiples of a shipping unit.

#### **DISCLAIMER**

Subject to change without notice. Errors and omission excepted. Always make sure to use the most recent release.

DULUX T/E PLUS 42 W/840 PRODUCT DATASHEET

# OSRAM DULUX T/E PLUS | CFLni, 3 tubes, with 4-pin base for ECG operation

Product name	Product name ECG	EAN	Nominal current	Nominal wattage + Power loss	Luminous flux at 25 °C	Number of lighting outlets
DULUX T/E PLUS 42 W/840	QTi DALI-T/E 1x18-57 DIM	4008321060808	0.21 A	47.00 W	3200 lm	1
	QTi DALI-T/E 2x18-42 DIM	4008321060822	0.39 A	90.00 W	3200 lm	2
	QTi-T/E 1x18-57 DIM	4008321060860	0.21 A	47.00 W	3200 lm	1
	QTi-T/E 2x18-42 DIM	4008321060846	0.39 A	90.00 W	3200 lm	2
	QT-M 2x26-42/220-240 S	4008321110022	0.39 A	92.00 W	3200 lm	2
	QTP-M 1x26-42	4008321329134	0.20 A	46.00 W	3200 lm	1
	QTP-M 2x26-32	4008321329158	0.20 A	46.00 W	3200 lm	1
	QTP-T/E 1x26-42, (2x26)	4008321537089	0.20 A	45.00 W	3200 lm	1